

An ISO 9001, 14001 & OHSAS 18001 company

CIN: - L21012PB1980PLC004329

Manufacturer of Quality Writing, Printing & Speciality Paper with ECO MARK



SIL/CS

Date: 14.11.2024

The Manager	The Manager,
Listing Department	Listing Department,
BSE Limited	National Stock Exchange of India
Phiroze Jeejeebhoy Towers	Ltd, Exchange Plaza, Plot No. C/1,
Dalal Street	G-Block, Bandra Kurla Complex,
Mumbai-400001	Bandra (East), Mumbai-400051
Scrip Code: 539201	Symbol: SATIA

Dear Sir/Madam,

Sub: Submission of Investor Presentation

Pursuant to Regulation 30 of the SEBI (Listing Obligation and Disclosure Requirements) Regulation, 2015. Please find enclosed herewith Investor Presentation.

You are requested to kindly take the same on record.

Thanking you

Yours faithfully,

For Satia Industries Limited

RAKESH Digitally signed by RAKESH KUMAR Company C **Company Secretary**

Registered Office & Mill : Village: Rupana, Sri Muktsar - 152 032, Punjab, India. Ph.: 262001, 262215, 263585 Ph. 9872400996 email: satiapaper@satiagroup.com

Branch : 613-615, Naurang House, 21, K.G. Marg, Connaught Place, New Delhi-110001 Ph.: 23710351/52/53 Fax : 23718191 e-mail : sales.delhi@satiagroup.com Branch : S.C.O. No. 90 - 92, Sector 8 - C, Madhya Marg, Chandigarh - 160018 Ph. : 0172-2780022/23, 4618377 Fax : 0172-4648606 : satiaindustriesItd@gmail.com Branch : 304, Navjeevan Complex, 29, Station Road, Jaipur-302006, Rajasthan Ph. : 2371055, 2379554 Fax : 0141-2374433 e-mail : satiapaper.jpr@gmail.com



Satia Industries Limited

Investor Presentation September 2024



Investor Presentation | September 2024





Safe Harbor

Certain statements in this document may be forward-looking statements. Such forward-looking statements are subject to certain risks and uncertainties like government actions, local, political or economic developments, technological risks, and many other factors that could cause our actual results to differ materially from those contemplated by the relevant forward-looking statements. Satia Industries Ltd. will not be responsible for any action based on such statements and undertakes no obligation to publicly update these forward-looking statements to reflect subsequent events or circumstances.

2



Company Overview

Satia Industries Limited (SIL), located in the District of Muktsar, Punjab, was **incorporated by Dr. Ajay Satia** and commenced its operations in **1984**.

SIL supplies 40%-50% of its production to State textbook boards, with the balance sold in the open market through a pan-India network of **100+ dealers and three branch offices** located in Delhi, Chandigarh & Jaipur with total Employee strength of 2,300+ head counts

SIL has **540 acres of eucalyptus plantations**. Besides, under Project Green, we distributed 1 lac Eucalyptus saplings to farmers for plantation over 1,000 acres under our Social Forestry Initiative.

Vision ()

'To become a leader in its segment with excellence in all-round performance creating value for all stakeholders of the company, society and the economy.'



Mission 🎯

'To sustain growth with technological upgradation and innovation continuously for achieving cost competitiveness with sustained profitability, excellence in quality and win customer satisfaction and loyalty.' SIL is one of India's **leading Wood and Agro-based paper manufacturers**, with a completely integrated manufacturing setup with 4 paper machines, 100% in-house power generation, chemical recovery plant and one of the best effluent treatment facilities in the nation.

In FY22, the company added a **4th state** of the art paper machinery to its production facilities with a capacity of 100,000 MTPA. With a **diverse Capex** program to modernize and scale up its capacities, SIL now has a total installed capacity of 2,19,000 MT in FY24.



Core Leadership Team



Dr. Ajay Satia Chairman & MD



Mr. Chirag Satia Executive Director



Mr. RK Bhandari Joint MD



Mr. Rachit Nagpal CFO



Mr. Hardev Singh Director (Technical)

Dr. Satia is an MBBS. He was the pioneer in setting up this integrated paper mill. Dr. Satia has a passion for work, flair for technology and possesses unparalleled enterprising spirit for expansion and modernization.

He has been the driving force behind new initiatives since he joined in 2015 and looks after Finance, Accounts and Commercial Operations. His enterprising spirit and visionary outlook have added new energy to the workforce. Mr. Bhandari is an MBA with extensive experience in marketing. He has been instrumental in the formulation and execution of SIL's core business strategies for the past 37 years. Additionally, he has fostered strong industry relationships and driven continuous improvement initiatives. Mr. Nagpal is a Chartered Accountant by profession and has more than 10 years of experience. He handles treasury management, financial reporting, tax compliances, project financing and budgeting in the Company. Mr. Hardev Singh has a rich experience of 35 years. He is key pillar in the company for technical aspects. He has been instrumental in installation of all projects in the company.

Leadership Reflections



Mr. Chirag Satia Executive Director

"The Indian paper industry continues to be shaped by contrasting dynamics. On one hand, India remains the fastest-growing paper market globally, with overall demand increasing at an annual rate of 6-7%, driven particularly by the packaging paper and paperboard segment expanding at 8.2% annually. On the other hand, the industry is navigating short-term challenges, including an increase in imports from China and ASEAN countries, contributing to pricing pressures in the domestic market.

Amidst this environment, Satia Industries Limited demonstrated resilience, maintaining steady volumes of 52,192 MT, supported by our strong partnerships with state textbook boards. While declining realizations impacted financial performance, our disciplined focus on cost control and operational efficiencies helped mitigate some of the pressures. We remain committed to strengthening our financial position through ongoing strategic initiatives, such as the renovation of PM3 and the installation of a Soda Recovery Boiler, which will enhance capacity and operational excellence.

Leveraging our strong industry presence and customer relationships, we are confident in navigating these market dynamics while striving to deliver growth and value to our shareholders."



Journey and Milestones

2015-2019



1980 × Incorporation of Satia

Industries

- 1984 8 Started production With Paper Machine-1; capacity 4,950 MTPA
- 1989 Second Paper Machine-2 installed
- 1993 Production Crossed 10,000 **MTPA**
- 1998 **Installed Paper Machine-3** and 80 TPD waste pulp

- 2002-03 Power co-generation plant (5 MW) installed/150 TPD continue digester

2000-2015

2006

P

- CRP and power plant 5 MW **TG** Installed
- 220 MT agro Pulp mill (unbleached and bleached plant)
- 2011-12 >
- Increased power plant to 23.30 MW.
- 200 TPD continue digester .
- 2014-15 >
- Capacity of Chemical . **Recovery Plant was** enhanced

4

2015-16 \triangleright

Listing of SIL's Equity Shares on BSE in September 2015

- > 2016-17
- Additional Power . generation of 10.45 MW and New Solar plant of 2.29 MW.
- 120 TPD Wood pulp Mill 2017-2018
- Added Solar Capacity of 3.25 MW.
- Increased PM2 Speed from 400-650 MPM
- 2018-19 >

PM-1 speed increased upgrading from 500 to 700 MPM

> 2019-20

Recorded Highest • Production of 1,33,191 MT and the capacity of CRP plant increased from 400-650 TPD.

2019-2021


- Listing of SIL's Equity . Shares on NSE in July 2019
- 2020-21
- . Installation of Multifuel Boiler (cost saving of approx. INR 250 Mn per year)
- 14 MW turbine •
- Machinery procured for Table Cutlery Segment

.

2021-2025

Q...)

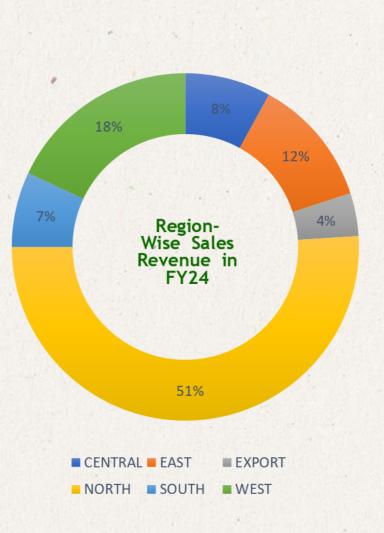
- 2021-22 > Commencement of **Commercial Production** from Paper Machine 4 with capacity of 1,00,000 tons.
- Enhancement of Pulping . Capacity to 150 TPD
- 2023-24 \geq
- Completed the expansion ٠ of 75 TPH multi fuel boiler unit



Strategic and Sustainable Revenue Model

Supplies to State boards: ~40-50% of Revenues

- SIL supplies High-quality watermark paper to various state boards.
- Consolidated demand from all Text-books boards is approximately 5,00,000 TPA of paper
- By supplying ~50-75k TPA to various state boards, SIL boasts of a major market share in this vertical.
- The State Text-book orders are tender driven businesses, these projects are State government funded under Sarva Shiksha Abhiyaan
- Sales to Textbook boards command higher operating margins compared to open market, attributed to higher GSM and lower finishing loss and higher production.





Open market supplies: ~50-60% of Revenues

- SIL supplies retail traders through its strong Pan- India distribution network with 100+ dealers and three branch offices in Delhi, Chandigarh & Jaipur.
- Out of total sales from Open Market Supplies, ~5-10% of sale comes from Rajasthan and Delhi in a Direct sale, to end users, and facilitated by the SIL's employees.
- A variety of paper grades are manufactured for this vertical ,i.e. exercise book paper, Snow white paper, SS Maplitho paper, Ledger paper, Copier paper, Colour printing paper etc.



Marquee Clients

	হ হ হ মসো মা জ্যোতির্গময়		A STATE STAT	Arrenter Arr	Ritari s yarasga Ritari s yarasga Director s yarasga Birtari Notes Ritari
Bal Bharti	Assam State Text Book Production & Publication Corporation Ltd	Odisha State Bureau of Textbook	Chhatttisgarh Pathya Pustak Nigam	Rajasthan Rajya Pathyapustak Mandal	NCERT
Burda Druck India Private Limited				A strain strain strain the strain strain the strain	ESTD 1886
Burda Druck India Private Limited	West Bengal Text Book Corporation Ltd	Himachal Pradesh Board of School Education	Indian Railways	State Election Commission (UP)	DAV

SATIA INDUSTRIES LIMITED AN ISO 9001, 14001 & 45001 COMPANY

Key Highlights Q2FY25






Recent Developments

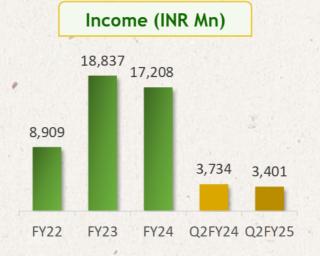


Satia Industries reported a steady volume of 1,05,840 MT for H1FY25, growing 2% YoY.

10

Key Performance Indicators





EPS (INR)

21.12

4.79

1.23

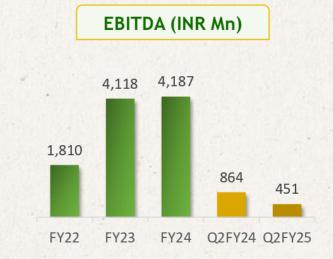
Q2FY24 Q2FY25

19.22

FY23

10.07

FY22





Net Debt:Equity (x)

Investor Presentation | September 2024

FY24

SATIA INDUSTRIES LIMITED

AN ISO 9001, 14001 & 45001 COMPANY



Profit and Loss Highlights

Particulars (INR Mn)	Q2FY25	Q1FY25	QoQ	Q2FY24	YoY	H1FY25	H1FY24	ΥοΥ
Revenue from Operations	3,401	3,994	-15%	3,734	-9 %	7,395	8,545	-13%
Other Income	22	38	-43%	58	-63%	59	93	-36%
Total Income	3,423	4,031	-15%	3,792	-10%	7,454	8,638	-14%
Expenses				1				
Cost of goods sold	1,628	1,633	0%	1,537	4%	3,261	3,527	-8%
Employee Benefit Expenses	278	288	-3%	259	7%	566	505	12%
Finance Cost	64	66	-3%	74	-13%	130	151	-14%
Depreciation & Amortisation	396	385	3%	335	18%	781	661	18%
Other Expenses	1,045	965	8%	1,051	- 1%	2,010	2,156	-7%
Total Expenses	3,410	3,338	2%	3,278	4%	6,748	7,000	-4%
Profit before Tax	13	694	- 98 %	514	- 98 %	706	1,638	-57%
Total tax	-111	183	-161%	37	-420%	72	317	-77%
Profit for the period	123	511	-76 %	479	-74%	634	1,321	-52%
Earnings per share (not annualised)								
Basic and Diluted	1.23	5.11	-76%	4.79	-74%	6.34	13.21	-52%



Balance Sheet Highlights

ASSETS

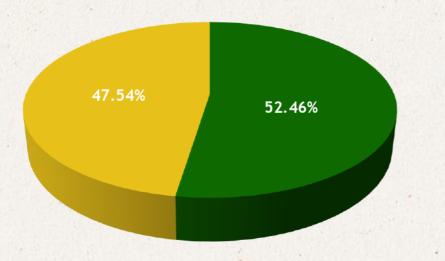
ABBEID		
Particulars (INR Mn)	FY24	H1FY25
Fixed Assets		
Tangible Assets	8,365	7,778
Right of Use Assets	167	170
Intangible Assets	18	15
Capital Work in Progress	161	251
Total Fixed Assets	8,711	8,215
Non-Current Investment & Other Financial Assets	7	266
Loans	1 PLACE SHE	-
Deferred Tax & Other Tax Assets	367	419
Other Non-Current Assets	541	649
Total Non-Current Assets	9,627	9,547
Current Assets		
Inventories	1,748	1,795
Biological Assets other than bearer plants	473	477
Trade Receivable	1,631	1,697
Cash & Cash Equivalent	3	4
Bank Balances	199	522
Other Financial Assets	30	25
Current Tax Assets		31
Other Current Assets	334	381
Total Current Assets	4,418	4,932
Total Assets	14,045	14,479

Particulars (INR Mn)	FY24	H1FY25
Shareholders Fund		
Share Capital	100	100
Reserves and Surplus	9,223	9,846
Total Shareholders Fund	9,323	9,946
Non Current Liabilities		
Long Term Borrowings	1,555	988
Other Financial Liabilities	484	495
Other Long Term Liabilities	1	1
ong Term Provision	124	130
Deferred Tax Liabilities		-
Total Non Current Liability	2,165	1,614
Current Liabilities		
Short Term Borrowings	1,451	1,866
Trade Payable	641	687
Lease Liability	49	48
Other Current Liabilities	128	71
Other Financial Liabilities	227	234
Short Term Provision	13	13
Current Tax Liabilities	49	-
Total Current Liabilities	2,557	2,918
Total Liabilities	14,045	14,479



Capital Market Indicators

Shareholding as of 30th September 2024



Promoters & Promoters Group Public







Thank You

For further information on the Company, please visit <u>www.satiagroup.com</u>



Rachit Nagpal (CFO) Satia Industries Limited rachit@satiagroup.com P: +01633-262001



Runjhun Jain /Nikita Atri EY LLP <u>runjhun.jain1@in.ey.com/</u> <u>nikita.atri@in.ey.com</u> M: + 91 98207 20993/86003 63914

